Interested in learning more about security?

SANS Institute
InfoSec Reading Room

This paper is from the SANS Institute Reading Room site. Reposting is not permitted without express written permission.

# Security Issues with DNS

DNS continues to be a nice target for hackers. The ubiquity of BIND as DNS server software around the world, and the possibilities a hacker can expect should he succeed in taking over a server or simply use DNS implementation to reorientate traffic, are some of the things which make DNS a source of security issues. This document first reviews some basics about how DNS works, then goes into explaining the different ways a hacker can attack the DNS protocol implementation to use it to his own advantage. We will focus on ...

Copyright SANS Institute
Author Retains Full Rights

AD
Symantec™
Endpoint Protection 12
The next generation of reputation-based security
Download the beta
Symantec.
Confidence in a connected world.

**Florent Carli**
SANS GSEC Practical Assignment
Version 1.4b
Option 1 - Research on Topics in Information Security

# Security Issues with DNS

© SANS Institute 2003, Author retains full rights.


## Abstract:

DNS continues to be a nice target for hackers. The ubiquity of BIND as DNS server software around the world, and the possibilities a hacker can expect should he succeed in taking over a server or simply use DNS implementation to reorientate traffic, are some of the things which make DNS a source of security issues.

This document first reviews some basics about how DNS works, then goes into explaining the different ways a hacker can attack the DNS protocol implementation to use it to his own advantage. We will focus on the relationship between all the terms we hear, which are usually misemployed. We will then review the different possible server attacks and finish by explaining some of the ways that should be used to protect against these issues.



© SANS Institute 2003, As part of GIAC practical repository. Author retains full rights.

# Introduction:

Humans can't think like computers. They just can't remember dozens of IP addresses. They need easy-to-remember names to locate their mail server or their favorite web pages.
To make our lives on the Internet easy, DNS was therefore invented. And with it came a new place for hackers of all sorts to have fun.
Moreover, the purpose of DNS makes it a very sensitive area; for this is the place the client connection is orientated. The possibilities a black-hat can have by succeeding in hacking DNS are tremendous (a user can be directed to a host controlled by a hacker, whatever service he might be using: http, ftp, telnet …). Anything is possible!
There are two ways DNS can be hacked: by using protocol attacks (attacks based on how DNS is actually working) or by using server attacks (attacks based on the bugs or flaws of the programs or machines running DNS services). We will see both kinds, as well as how to protect against them and why we should worry. But first, let's try to understand the basics of DNS.

# A. How does DNS work?

DNS stands for Domain Name Service. All in all, what it does is translate a host's name into its IP address.

Internet is an IP network. Every host is affected an IP address that must be known to any other host willing to communicate. But it would be impossible for a human being to remember all the IP addresses it will use on the Internet. It would be possible to create the mappings between IP addresses and names locally to each computer. But the update of those tables would be very complex and slow given the number of computers on the net and how fast a modification in their address or name can occur.

DNS provides a way to know the IP address of any host on the Internet. It is no different than any other directory service.

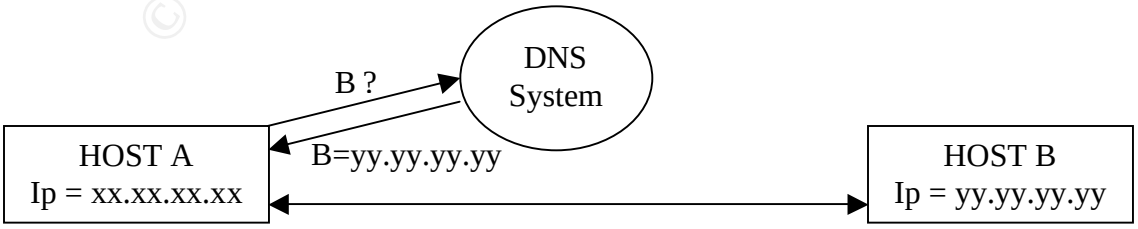


DNS is also a hierarchical service. Indeed a name has a structure: it can be server1.web.yahoo.com or pc12.lab25.univ-berlin.de


© SANS Institute 2003, As part of GIAC practical repository. Author retains full rights.

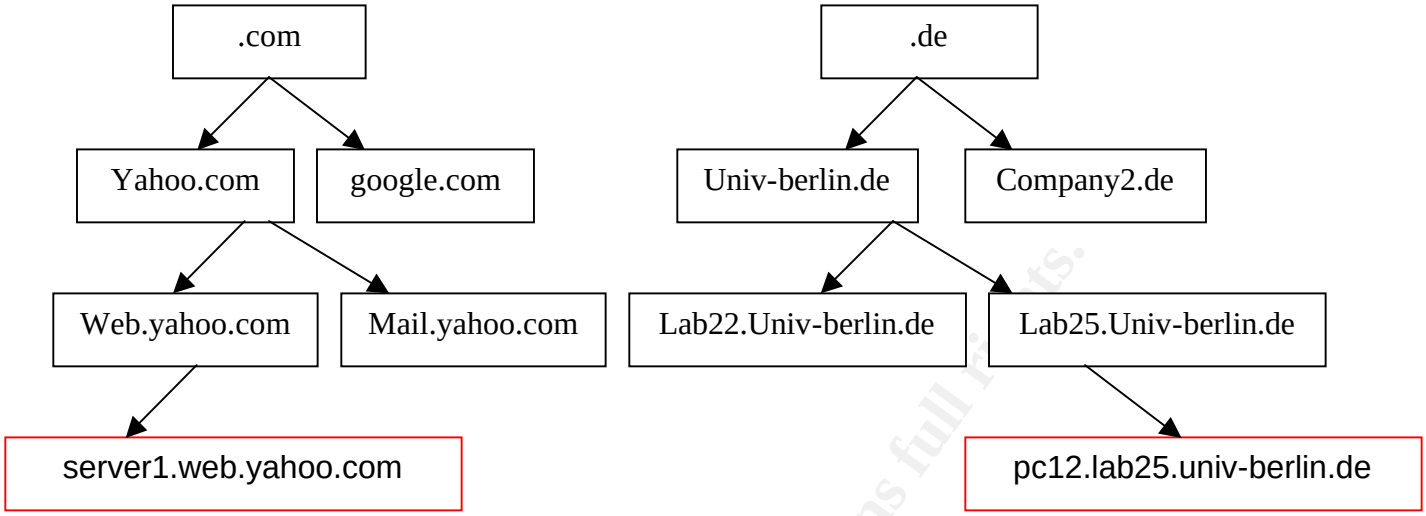


A host is a leaf on this tree, and any other node is called a “domain”. In our example, server1 is one of the hosts in the “web.yahoo.com” domain.
We need servers to be responsible to find any name-ip mapping. These servers are called “authoritative” for a domain when they can map the IP addresses with the host names of all the hosts in the domain.

When a host asks for a mapping, the search will start at the top of the tree, going down. In our example we might have a DNS server for the Univ-berlin.de domain, which may know the IP address of pc12.lab25.univ-berlin.de or the authoritative DNS server for this host might be lower, at the Lab22.Univ-berlin.de level. In any case the DNS server at the “.de” level orientates the search toward univ-berlin.de DNS, etc.

Reference 1 provides more detailed information of the basics of DNS.

## Iterative and Recursive Queries

Before going on with the attacks, we need to understand the difference between a recursive and an iterative DNS query.
When a host queries a DNS server, it can choose to use a recursive query: in that case the client wants the answer, or an error message that what it’s looking for could not be found anywhere. We see that the queried host must do whatever it takes to find the answer: query other servers until it gets the information, or until the name query fails.
When a host queries a DNS server in the iterative way, it basically asks the server for an answer IF the server knows it (if it has the answer in its cache). If it


© SANS Institute 2003, As part of GIAC practical repository. Author retains full rights.

does not, then the client will receive a “referral” which is the name of a server that may have the answer (a authoritative server at a lower level in the hierarchical structure we talked about).

Recursive queries are usually made by client hosts so that they don’t have to take care of the whole search process, whereas local DNS servers usually make iterative requests.

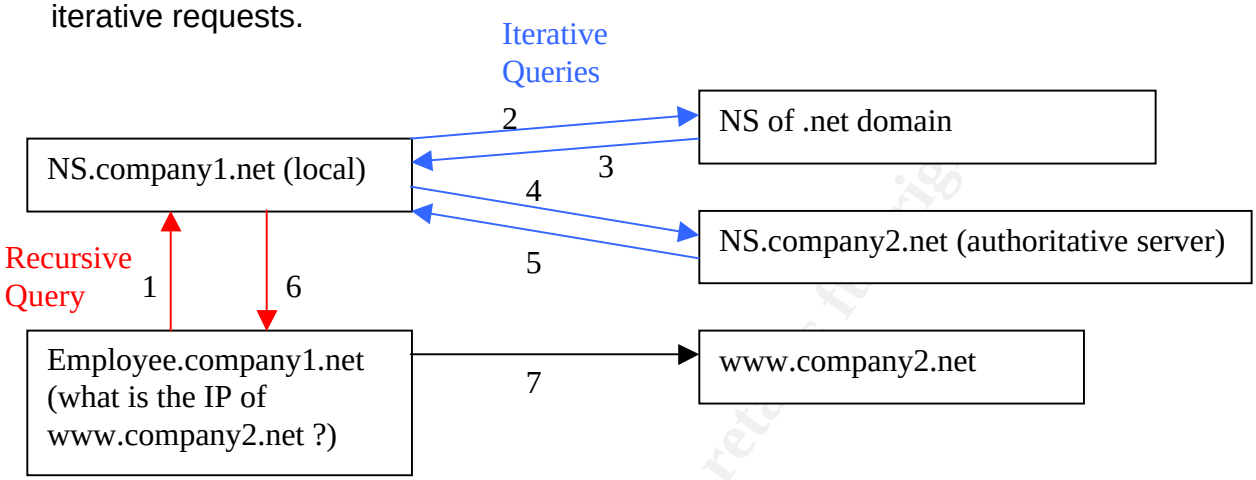


Reference 2 provides an applet that demonstrates the particularities of these two different kinds of requests.

## B. DNS: Protocol Attacks

As we saw earlier, DNS protocol attacks are based on flaws in the DNS protocol implementation – the actual way DNS works on the Internet.

When talking about DNS protocol attacks, we often hear 3 terms:

- DNS spoofing
- DNS ID hacking
- DNS cache poisoning

We will now explain what each of them means and how they relate to each other depending on the situation.

<u>DNS cache poisoning</u> relates to an attack consisting of making a DNS server cache false information: usually, a wrong record that will map a name to a “wrong” IP address. We will see that there are different ways for a hacker to do that, and that they are often related to DNS spoofing. With DNS cache poisoning, the hacker will try to make a DNS answer something he wants for a specific request. For instance, try to make the ns.defense.gov DNS to answer with the IP of the hacker’s computer to any query about the IP of telnetaccess.defense.gov.


© SANS Institute 2003, As part of GIAC practical repository. Author retains full rights.

Cache poisoning can be done by related data or unrelated data attacks (we will see what these are later), as well as by using DNS spoofing.

DNS spoofing is a term referring to the action of answering a DNS request that was intended for another server (a "real" DNS server). This can be in a server-server exchange (a DNS server asks another for a mapping) or in a client-server dialog (when a client asks a DNS server for a mapping). There is no functional difference. The hacker "spoofs" the DNS server's answer by answering with the DNS server's IP address in the packets' source-address field.

But this is not enough to spoof a DNS reply. DNS uses ID number to identify queries and answer, so the hacker needs to find the ID the client is waiting for. For that, he will use DNS ID hacking. With DNS spoofing, the hacker will try to impersonate the DNS reply so that the requesting client is misdirected, but without touching the DNS cache of the impersonated DNS.
Note: if the requesting client is another DNS server, then its cache is going to be poisoned, which would therefore be a way to do cache-poisoning.

Given the fact that "Client Misdirection" (making a client host go where he was not willing to in the first place) is in general the basic purpose of DNS hacking, then we finally come with this :

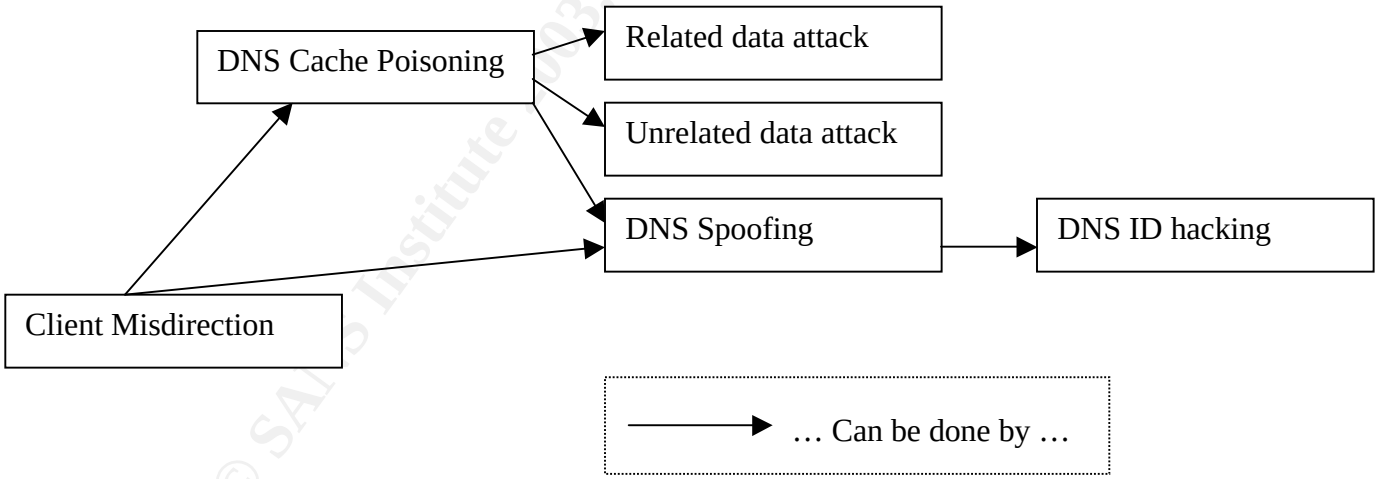


We have already defined the concepts (Cache poisoning, DNS spoofing and Client Misdirection). Now we will explain how the real attacks (Related and Unrelated data attacks, and DNS ID hacking) work. Reference 4 and 5 will provide more information on ID hacking and CachePoisoning attacks.


© SANS Institute 2003, As part of GIAC practical repository. Author retains full rights.

## Unrelated Data Attack:

This was the first attack, the simplest and the most widely used:

1 – The hacker asks the victim DNS for a nonexistent name mapping in a domain for which he controls the DNS. The hacker uses a "**recursive**" query so that the remote DNS server will make further inquiries by itself.

2 – The remote DNS, which is not aware of such mapping, will go and ask the DNS server responsible for the required domain. Remember this server is under the control of the hacker.

3 – The hacker will answer, and add in the answer anything he wants to be cached in the victim DNS' cache. That way, he will have poisoned the cache of the remote DNS server.

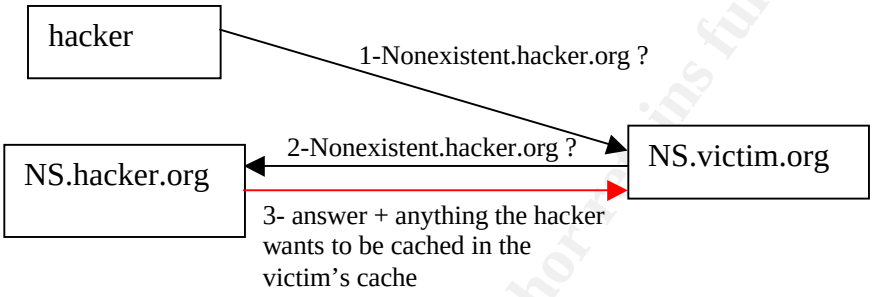


This problem has been fixed in BIND, by forbidding anything that is not related to the original request to be cached.

## Related Data Attack

The attack is exactly the same as an unrelated data attack, but this time the hacker has to make the "extra" information related to the original query. He solves this problem by adding MX, CNAME or NS records, which point to unrelated data. Those three records we can find in a DNS database are not a real "mapping" between an IP address and a hostname. They point to some other useful information (MX: mail server for a domain, CNAME: Canonical name for an alias, NS: DNS servers for a domain).

Therefore, the information in these records is "related" to the original request, but they can point to totally different information the hacker wants to be cached.

This problem has also been fixed in BIND, by rejecting all the "out of zone" information, that is to say all the information that is not fully and directly related to the zone the DNS is responsible for.

Both these attacks are quite old and won't work anymore on BIND. Indeed, a lot of patches have been released since they were discovered.


© SANS Institute 2003, As part of GIAC practical repository. Author retains full rights.

However, we still hear about DNS spoofing, via the DNS ID hacking technique.

## DNS ID hacking

As I explained before, the DNS ID hacking is a necessary technique for a hacker to succeed in impersonating a DNS server (this is the basic of DNS spoofing). Indeed, to be able to forge a fake answer, the hacker must first use the DNS server's IP address as a source for his own IP packet, and then use the correct ID number without which the client won't take the reply into account.

The client will send a query to the DNS server using a specific ID number. The server will reply using the same ID number. This is the number the hacker has to find.

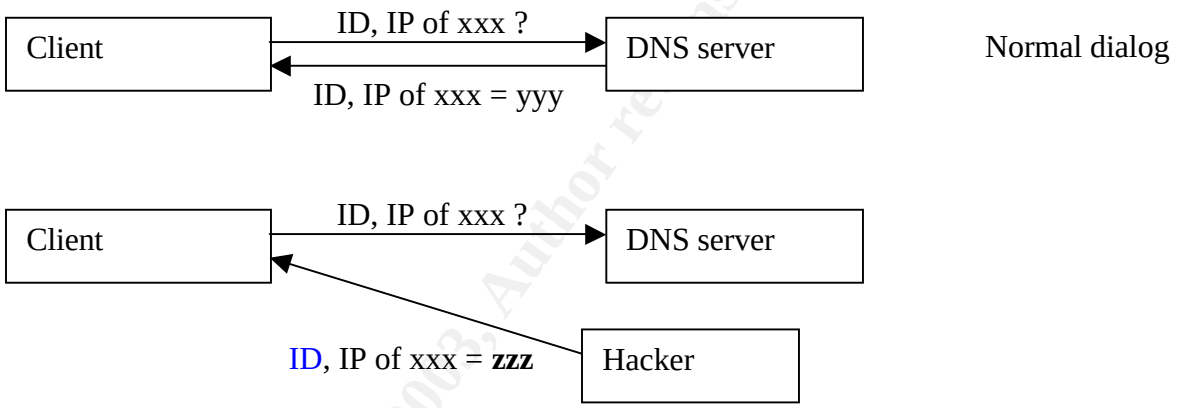


On a LAN, getting the ID is pretty easy: all the hacker has to do is sniff the network for the initial query and answer quicker than the DNS (which is very easy on a LAN). The late reply from the real DNS server will be discarded.

When the hacker is not on the same LAN as the victim client, he has four options to try to guess the ID:

1 – Test all the possible values of the ID flag (or as many random values as you can before the NS replies): this is quite an obsolete method and quite useless since its only advantage is that it will let you know what the ID is.

2 – Flood the DNS server to buy some more time for trying different ID numbers. The hacker can even hope it will crash the server.

3 – Send a few hundred replies at the same time to increase his chances to find the good ID. The hacker can do that several times one after the other with different ranges until the server replies.


© SANS Institute 2003, As part of GIAC practical repository. Author retains full rights.

4 – Use a vulnerability in the server, knowing that some of them just increase the ID number from one request to another. This works in a server-server dialog (The "client" in our last figure is a DNS server, and the hacker is trying to poison its cache). In that case, the hacker can first make a request to the "client" using a host name in a zone controlled by the hacker, and sniff the ID used by the victim DNS server.

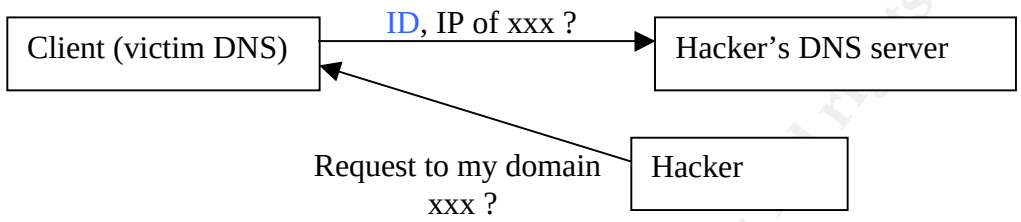


That way the hacker knows the range of IDs currently used by the victim server. All he has to do now is to make a request to the host name he wants to poison the cache of our victim with, and fake the answer using an increased value of the stolen ID (using several replies will increase the chances in case the victim is busy)

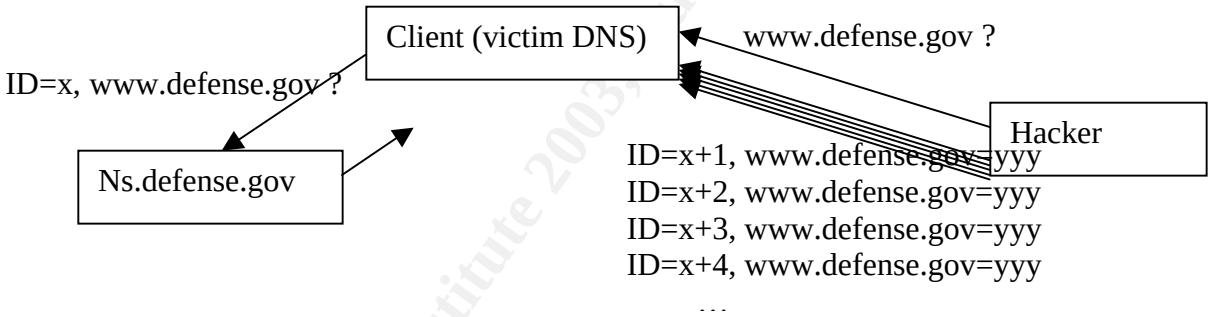


If the hacker does not control a DNS, he can still try a range of random ID until it is too late (the real DNS server replies). If the hacker receives an answer from the victim saying the address is "yyy" then, it worked. Otherwise, that means it's too late, and that another range can be tried with another query.

Note: There is a vulnerability in Windows95 which makes very easy for a hacker to guess the ID: Windows uses 1 by default and then increments if other queries are directly following.

This type of flaw in DNS server software is where protocol attacks meet server attacks.


© SANS Institute 2003, As part of GIAC practical repository. Author retains full rights.

## C. DNS: Server Attacks

It is quite difficult to detail any of those attacks. They are evolving way too fast. As soon as a bug is discovered, a patch is released and the contrary is also true.

Two kinds of attacks can aim at the server instead of the DNS protocol itself (ref. 6).

- Attacks taking advantage of bugs in DNS Software implementation (buffer overflows in BIND for instance) or in any other running service on the DNS server machine (ref. 7).
- Attack by Denial of Service (using flooding for instance, of the DNS service using in-band attacks, or of the machine in general using ICMP smurfing for example)

The advice here is to update as often as possible and to be aware of any newly discovered bug. Many sites (like www.securityfocus.com or www.cert.com) will catalog all the existing bugs, exploits and fixes; some are even specialized on BIND.

## D. Relevance and How to protect?

Most of those issues have been addressed with patches, new releases of BIND etc. But according to menandmice.com, the threat is still real:

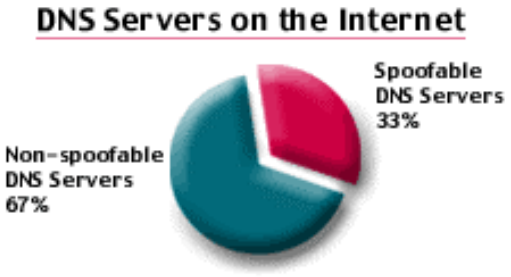


A lot of other alarming surveys are available on this website (reference 3).

We hear a lot about DNSSEC, which is a proposition for secure DNS transactions (RFC 2535: http://www.ietf.org/rfc/rfc2535.txt). This appears to be a very good solution, which solves most of the protocol problems we discussed in this paper. However, due to backward compatibility reasons, this will not be implemented for quite some time, and current network administrators should think about other ways of securing their network against those threats.


© SANS Institute 2003, As part of GIAC practical repository. Author retains full rights.

There are a lot of things to do in order to secure a DNS server or group of servers. Reference 8 is very explicit on this subject and provides the ways to implement those recommendations on BIND.
We can quote some of those measures, especially the ones that match exactly the problems we have seen in this paper:

- Forbid recursive queries to prevent spoofing,
- Update BIND as often as possible to limit bug problems,
- To avoid having a single point of failure, do not put all DNS servers on the same subnet, or even behind the same router or the same leased line,
- Restrict the possible queries and the possible hosts who are allowed to query to the minimum.

We didn't talk about zone transfer, since this is a method used to gather information more than to really "hack". Issuing a specific request (AXFR), a hacker can retrieve the whole content of the DNS server database. This is usually used to synchronize the DNS secondary servers with the primary server. Doing this, the hacker can gather much information on the victim's network (number of hosts, names, addresses) as well as identify potential particular targets (servers like mail, DNS, etc.)
Of course, it is a good idea to turn this feature off, or at least restrict it to the specific hosts that need it.

A good idea of DNS architecture is what we wall "Split-Service" or "Split DNS architecture". The principle is as follows: we "split" the DNS system in two parts, one will be responsible for advertising the name-to-address mappings we are authoritative for, and the other is there to resolve the requests coming from the internal or, more generally, the "trusted" hosts. That way, if the external DNS is hacked, at least it won't affect the service provided to the internal hosts.

# E. CONCLUSION:

DNS is not new, and DNS hacking has also been around for some time. The techniques to crack DNS keep getting better and DNS can't fight back using evolved techniques since it is still bound to maintain backwards compatibility.

That is why until IPv6 and all the associated security features it promises are there, we have to keep patching our versions of BIND.


© SANS Institute 2003, As part of GIAC practical repository. Author retains full rights.

# F. References:


1 - Stevens, Glenn. “The Domain Name Service”. June 21, 1995. URL: http://eeunix.ee.usm.maine.edu/guides/dns/dns.html

2 - Kulapala, Beshan. “Recursive/Iterative Queries in DNS”. URL: http://wps.aw.com/wps/media/objects/221/227091/applets/dns/dns.html

3 – “www.menandmice.com”. “DNS Surveys”. 2002. URL: http://www.menandmice.com/6000/6000_domain_health.html

4 – “Gamma”. “DNS ID Prediction And Exploitation”. August 1998. URL: http://c0vertl.tripod.com/text/dnsattack.txt

5 – Erdfelt, Johannes. “Everything you ever wanted to know about DNS Spoofing”. July 25, 1997. URL: http://www.the-project.org/admins/0897-1097/0381.html

6 - UK Security Online Ltd. “Hacker threat - DNS Server attacks”. 2002. URL: http://www.uksecurityonline.com/threat/dns.php

7 – Carnegie Mellon University. “CERT Advisory CA-2001-02 Multiple Vulnerabilities in BIND”. Aug 2001. URL: http://www.cert.org/advisories/CA-2001-02.html

8 – Liu, Cricket. “Securing an Internet Name Server”. Feb 2001. URL: http://www.linuxsecurity.com/resource_files/server_security/securing_an_internet_name_server.pdf




© SANS Institute 2003, As part of GIAC practical repository. Author retains full rights.

Last Updated: May 25th, 2013

# Upcoming SANS Training

**Click Here for a full list of all Upcoming SANS Events by Location**

| | | | |
|---|---|---|---|
| SANS Malaysia @ MCMC 2013 | Cyberjaya, MY | Jun 03, 2013 - Jun 08, 2013 | Live Event |
| SANS Pen Test Berlin 2013 | Berlin, DE | Jun 03, 2013 - Jun 08, 2013 | Live Event |
| Industial Control Systems Security Training - Houston | Houston, TXUS | Jun 10, 2013 - Jun 15, 2013 | Live Event |
| Security Impact of IPv6 Summit 2013 | Washington, DCUS | Jun 14, 2013 - Jun 16, 2013 | Live Event |
| SANSFIRE 2013 | Washington, DCUS | Jun 14, 2013 - Jun 22, 2013 | Live Event |
| SANS Canberra 2013 | Canberra, AU | Jul 01, 2013 - Jul 13, 2013 | Live Event |
| Digital Forensics & Incident Response Summit 2013 | Austin, TXUS | Jul 09, 2013 - Jul 16, 2013 | Live Event |
| SANS London Summer 2013 | London, GB | Jul 09, 2013 - Jul 16, 2013 | Live Event |
| SANS Rocky Mountain 2013 | Denver, COUS | Jul 14, 2013 - Jul 20, 2013 | Live Event |
| SANS Mumbai 2013 | Mumbai, IN | Jul 22, 2013 - Jul 27, 2013 | Live Event |
| SEC528 SANS Training Program for the CompTIA® New Advanced Security Practitioner (CASP) Certification | Washington, DCUS | Jul 22, 2013 - Jul 26, 2013 | Live Event |
| SANS San Francisco 2013 | San Francisco, CAUS | Jul 29, 2013 - Aug 03, 2013 | Live Event |
| SANS SEC 560: Network Penetration Testing @ Bangalore 2013 | Bangalore, IN | Aug 05, 2013 - Aug 10, 2013 | Live Event |
| SANS Boston 2013 | Boston, MAUS | Aug 05, 2013 - Aug 10, 2013 | Live Event |
| Critical Security Controls Summit | Washington, DCUS | Aug 12, 2013 - Aug 18, 2013 | Live Event |
| Industrial Control Systems Security Training - DC | Washington, DCUS | Aug 12, 2013 - Aug 16, 2013 | Live Event |
| SANS Thailand 2013 | Bangkok, TH | Aug 19, 2013 - Aug 31, 2013 | Live Event |
| SANS Virginia Beach 2013 | Virginia Beach, VAUS | Aug 19, 2013 - Aug 30, 2013 | Live Event |
| Mobile Device Security Summit 2013 | OnlineCAUS | May 30, 2013 - Jun 06, 2013 | Live Event |
| SANS OnDemand | Books & MP3s OnlyUS | Anytime | Self Paced |